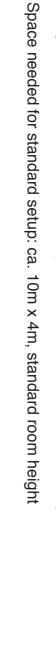
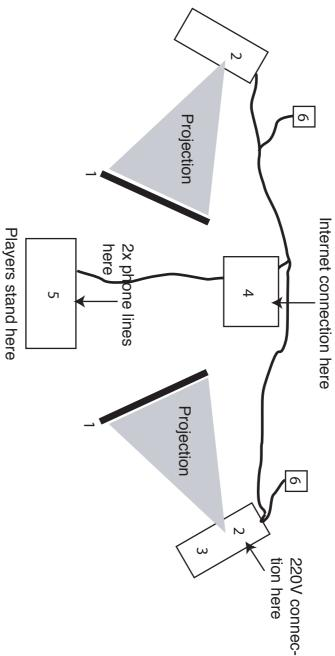
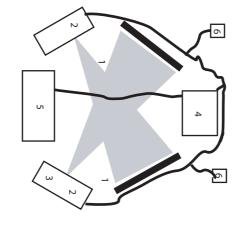
# Set-up and technical requirements High Noon - mobile phone cinematica by *mobileskino*







ca. 5m x 4m, standard room height Alternative setup for tight spaces:



- Projection screens (back projection)
- 2. Loop Super8 projectors, 3 on each side. Electronic drivers
- 3. Audio mixer, Loop-Audio Tapes
- 4. Computer, screen and printer for SMS-mode
- 5. Old phones (with a dialling disc) and cell phone slots for analogue mode
- Speakers

Slide projectors will be set up to show slides with information (SMS registration number) and for the looks

A small space with a table should be close by for repair work (Super8 loops etc.)

## Technical requirements:

- 220V outlet
- dialling of older phones with a dialling disc. - Analogue mode: 2 independent phone lines, which allow the impulse
- SMS-mode: internet connection and a local SIM card for a cell phone
- Ambient light: low
- The installation emits different noises

All projection and audio equipment will be supplied by

switched by mobiles kino at will within a few minutes. Analogue and SMS mode run independently and can be

### MOBILESKINO / HIGHNOON

technical Set-up

The Installation consists of 2 Filmscreens standing face to face. For the projection the light has to be dimmed.

1 P / mobileskino

### Installation

Amplifier:

8mm Film-Projectors:

Screens:

Projection-Tables:

PC, Monitor, Printer
Telefon oldschool:

Desk/Shootstation:

Lound Speekers:

6 Piece / mobileskino

4 P / mobileskino

1 P each / mobileskino

2 P / mobileskino

1 P / mobileskino

2 P / mobileskino

Connection ISDN 1 P / needed
Connection Ethernet 1 P / needed
Mobile Phone 1 P / mobileskino
SIM Card 1 P / needed
Spot Lights 2 P / needed

## Space Conditions

Space: about  $15m^2$  (5m x 3m)

Light: dark Sound: yes